







KeyLinkFencing.com

### **Table of Contents**



Gates and Hardware	3
Morgan Accessories	3
4000 Series	4 & 5
2000 Series	6 & 7
Custom Driveway Gates	8
Photo Gallery	Back Cover

The Morgan Series Aluminum Fence System is manufactured of the highest quality aluminum and all parts of the system are powder coated for durability. The series has a "no screw" assembly process for easier installation. The Morgan Series

can be used for residential, pool and commercial properties and is designed to keep its attractive appearance for years. This system is shipped in pre-assembled sections for your convenience.

The Morgan Aluminum Fence System consists of two series: 2000 and 4000. Arch top gates are available in all styles.

The 2000 Series is recommended for residential installations and is constructed in six foot assembled

All Morgan<sup>™</sup> railing, posts, brackets, and connectors are warranted against failure of either the materials used, or the manufacturing process, for life. This warranty does not include slight changes in coloration due to a natural aging process. It also does not include any damage or failure due to misuse or abuse.

iletime Warranta

sections, in various sizes. Hidden picket fasteners (patent pending) produce a clean, smooth profile and gates are available for each style. Optional are three finial choices, short pickets and ring assembly, shown on the following pages.

The 4000 Series is intended for commercial and heavy duty residential installations. Constructed in eight foot assembled sections, the 4000 Series comes in a variety of styles with matching gates. Designed with heavy posts and pickets with hidden fasteners for a clean appearance, every fence installation has a professional look. Special options for the 4000 Series include three finial choices, short pickets and ring assembly.





### **Gates & Hardware**





Self-Closing **Gate Hinges** Available in regular or heavy duty approx. 3<sup>3</sup>/<sub>4</sub>" high



**Regular Multi-Adjust Hinge** Available in regular or heavy duty approx. 3<sup>3</sup>/<sub>4</sub>" high



Lockable Gate Latch approx. 6" high

Lock-Latch Deluxe

Can be keyed to fit

your house keys

approx. 6<sup>3</sup>/<sub>4</sub>" high





**Magna Latch** (Pool code approved)



**Optional Gate Handle** approx. 5" high

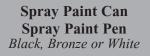
BLACK AND WHIT HARDWARE IN STOCK



**Optional Kit** External Access Kit Lockable Push-Button operates latch from outside the fence.



Solar Light or Low Voltage Light 2" or  $2^{1/2}$ " Black, Bronze or White



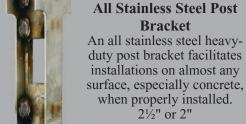


**Swivel Wall Mount** Black, Bronze or White Specify Series (4000 or 2000)

Black, Bronze or White

2000 Series Only









**Concrete Bracket** 

Post Stiffener for 2" sq. post

21/2" sq. post Wall Mount







COMMERCIAL OR HD RESIDENTIAL



### **4000 SERIES FEATURES:**

- Finial Choices Available for Several Styles: Spear, Quad or Triad
- 8' on Center Assembled Sections
- No Screws
- Racks 12" in 8' Sections
- Powder Coating AMAA 2604 Super Durable T.G.I.C. Powder Coated
- Hidden Picket Fasteners (patent pending)
- Heavy Posts 21/2" X 21/2"
- Heavy Pickets 3/4" X 3/4"
- Designer Series Posts and Rails
- Ring Assemblies (optional)



Matching Gates (special width available) Arch Top Gates (available for 4000 series)

- Available Colors Black Bronze or White Most Styles in Stock
- Picket Spacing 3.963"
- Short Picket Option for all styles
- Selections with Concave, Convex, and 2 Rail with Loop Option (*4100 Series only*)













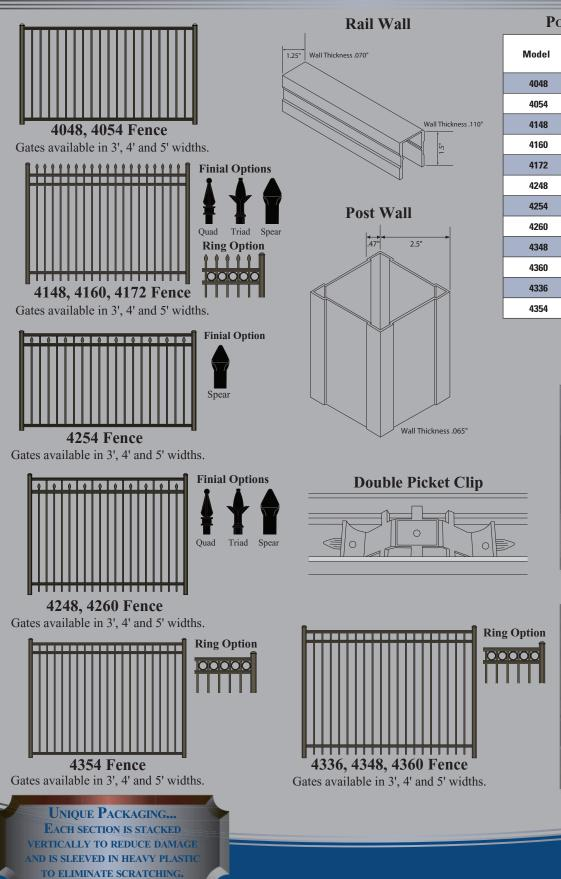




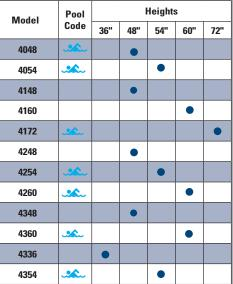


COMMERCIAL OR HD RESIDENTIAL





#### **POOL CODES & HEIGHTS**









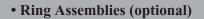
RESIDENTIAL









- Finial Choices Available for Several Styles: Spear, Quad or Triad
- 6' on Center Assembled Sections
- Powder Coating AMAA 2604 Super Durable T.G.I.C. Powder Coated
- Hidden Picket Fasteners (patent pending)
- Picket 5/8" X 5/8"
- Picket Spacing 3.79" between pickets
- Designer Series Rails
- Racks 20" in 6' Section



- Available Colors Black, Bronze or White Most Styles in Stock
- Short Picket Option for all styles
- Selections with Concave, Convex, and 2 Rail with Loop Option (2100 Series only)





















RESIDENTIAL



2148, 2160 Fence

Gates available in

3', 4' and 5' widths.





Gates available in 3', 4' and 5' widths.

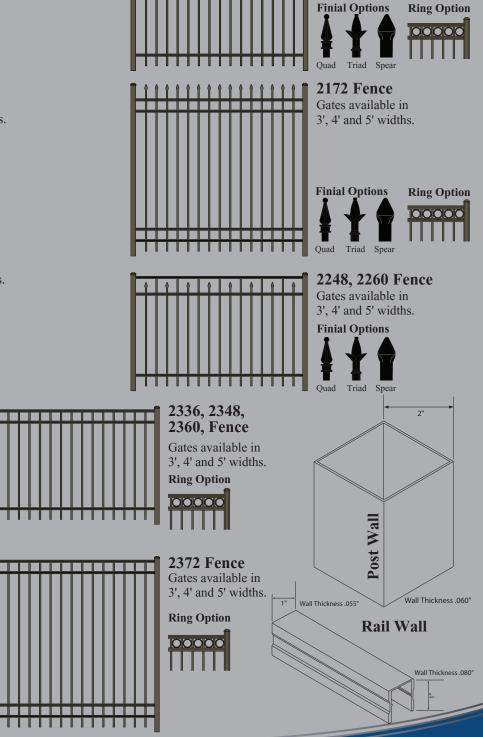




#### POOL CODES & HEIGHTS

TOOL CODES & HEIGHTS							
Model	Pool Code	Heights					
		36"	48"	54"	60"	72"*	
2048	\$						
2148			•				
2160							
2172	<b></b>						
2248			•				
2260					•		
2254							
2336		•					
2348							
2354	<b></b>			•			
2360					•		
2372	<b></b>					•	
*72" Fence is constructed with 4 rails							

UNIQUE PACKAGING... Each section is stacked vertically to reduce damage and is sleeved in heavy plastic to eliminate scratching.







### **Photo Gallery**



150 Orlan Road | New Holland, PA 17557



Dealer: